A BXtendDSL Solution to the TTC2023 Asymmetric and Directed **Bidirectional Transformation for Container Orchestrations Case**

Thomas Buchmann thomas.buchmann@th-deg.de Deggendorf Institute of Technology Deggendorf, GER

ABSTRACT

This paper presents a solution to the Asymmetric and Directed Bidirectional Transformation for Container Orchestrations Case at TTC 2023 using BXtendDSL. BXtendDSL is hybrid language for bidirectional and incremental model transformations, allowing transformation developers to specify model transformations on the declarative and imperative level, allowing for maximum expressive power to tackle all possible transformation problems.

CCS CONCEPTS

• Software and its engineering \rightarrow Domain specific languages.

KEYWORDS

container orchestration, bidirectional transformations, model merging, graphical models, YAML, BXtendDSL

ACM Reference Format:

Thomas Buchmann. 2023. A BXtendDSL Solution to the TTC2023 Asymmetric and Directed Bidirectional Transformation for Container Orchestrations Case. In Proceedings of 15th Transformation Tool Contest (TTC'23). ACM,

1 INTRODUCTION

The transformation case addresses a real-world scenario, which is relevant e.g. for DevOps engineers. Leite et al. [11] define DevOps as a "collaborative and multidisciplinary effort within an organization to automate continuous delivery of new software versions, while guaranteeing their correctness and reliability". The still rising interest in DevOps lead to the creation of numerous domain-specific modeling notations, such as notations covering aspects of microservice architectures [13], DevOps processes [7], or multi-cloud applications [8].

DevOps relies heavily on tools that help automate deployment. Typically, those tools operate by reading a declarative description written in a structured format such as YAML¹. These structured formats conform to loosely defined schemas that often evolve from

fee. Request permissions from permissions@acm.org. TTC'23, July 20, 2023, Leicester, UK

ACM ISBN 978-1-4503-XXXX-X/18/06...\$0.00

58

one version to another. An example is the Docker Compose file format².

The proposed case is based on a scenario inspired by Piedade et al. [12], that focuses on container orchestration using Docker Compose. To this end, an Ecore [14] model which constitutes the abstract syntax of a high-level graphical DSL for container orchestration is transformed into another Ecore model representing the abstract syntax of a Docker Compose YAML file. Changes of both models should be propagated back and forth at any time. Furthermore, changes in the high-level graphical DSL should be propagated to the YAML file, while retaining any elements that contain information that cannot be represented by the high-level DSL.

Altogether, this results in a directed, but asymmetrical transformation case. In this paper, we present our solution to the proposed transformation case using our hybrid language for bidirectional and incremental model transformations called BXtendDSL [3, 5, 6].

2 BXTENDDSL

BXtendDSL [3, 5, 6] is a state-based framework for defining and executing bidirectional incremental model transformations on demand that is based on EMF [14] and the programming language Xtend³. It builds upon BXtend [4], a framework that follows a pragmatic approach to programming bidirectional transformations, with a special emphasis on problems encountered in the practical application of existing bidirectional transformation languages and tools.

When working with the stand-alone BXtend framework, the transformation developer needs to specify both transformation directions separately, resulting in BXtend transformation rules with a significant portion of repetitive code.

To this end, BXtendDSL adds a declarative layer on top of the BXtend framework, which significantly reduces the effort required by the transformation developer. Figure 1 depicts the layered approach of our tool: First, the external DSL (BXtendDSL Declarative) is used to specify correspondences declaratively. Second, the internal DSL (BXtendDSL Imperative) is employed to add algorithmic details of the transformation that can not be expressed on the declarative layer adequately.

The handwritten code and the generated code are combined with framework code to provide for an executable transformation. The transformation developer is relieved from writing repetitive routine parts of the transformation manually using a code generator. The generated code ensures roundtrip properties for simple parts of the transformation. Since the declarative DSL usually is not expressive enough to solve the transformation problem at hand completely, the generated code must be combined with handwritten imperative

3https://eclipse.dev/Xtext/xtend/

59 60

61 62

63

64

65

66 67

68

69

70

71

72

73

74

75

76

77

78

79

80

81

82

83

84

85

86

87

88

89

90

91

92

95

96

97

98

99

113

114

115

¹https://yaml.org/

Permission to make digital or hard copies of all or part of this work for personal or classroom use is granted without fee provided that copies are not made or distributed for profit or commercial advantage and that copies bear this notice and the full citation on the first page. Copyrights for components of this work owned by others than ACM must be honored. Abstracting with credit is permitted. To copy otherwise, or republish, to post on servers or to redistribute to lists, requires prior specific permission and/or a

^{© 2023} Association for Computing Machinery.

https://doi.org/XXXXXXXXXXXXXXX

²https://docs.docker.com/compose/compose-file/

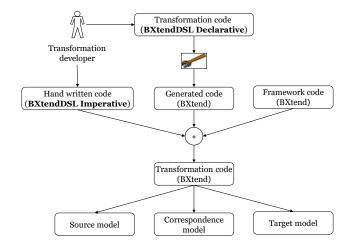


Figure 1: Layered approach used in BXtendDSL

code. Certain language constructs of the declarative DSL define the interface between the declarative and the imperative parts of the transformation. From these constructs, *hook methods* are generated, the bodies of which must be manually implemented. Hook methods are used, e.g. for implementing filters or actions to be executed in response to the deletion or creation of objects, etc.

Incremental change propagation relies on a persistently stored *correspondence model*, which allows for m : n correspondences between source and target model elements. A powerful *internal DSL* may be used at the imperative level, to retrieve correspondence model elements associated with a given element from the source and target models, respectively. Please note that the transformation developer does not have to deal with managing correspondences at the declarative level, rather all the algorithmic details of managing the correspondence model are handled by our framework automatically.

3 SOLUTION

In this section, we explain the details of our BXtendDSL solution for the Asymmetric and Directed Bidirectional Transformation for Container Orchestrations. We will discuss the different layers in separate subsections.

3.1 Declarative Layer

BXtendDSL code at the declarative layer is used to define transformation rules between elements of source and target models respectively. Listing 1 depicts the code for the transformation at the declarative layer.

```
1 sourcemodel "http://york.ac.uk/ttc/containers/1.0.0"
2 targetmodel "http://york.ac.uk/ttc/miniyaml/1.0.0"
3
4 rule Volume2MapEntry
5 src Volume v;
6 trg MapEntry me | filter;
7
8 v.name <--> me.key;
9
10 rule Image2MapEntry
11 src Image img;
12 trg MapEntry me | filter, creation;
13
```

img.image <--> me.value; rule VolumeMount2Scalar src VolumeMount vm; trg Scalar sc | filter; vm.path vm.volume --> sc.value; rule Container2MapEntry src Container c; trg MapEntry me | filter: c.name <--> me.key; c.image c.replicas c.dependsOn {c.volumeMounts: VolumeMount2Scalar} --> me.value {me.value VolumeMount2Scalar}: c.image c.replicas c.dependsOn <-- me.value;</pre> rule Composition2Map src Composition c; trg Map m | filter, creation; {c.nodes: Image2MapEntry, Container2MapEntry, Volume2MapEntry} --> m.entries {m.entries: Image2MapEntry, Container2MapEntry , Volume2MapEntry}; c.nodes <-- m.entries {m.entries: Image2MapEntry[img],</pre> Container2MapEntry[c], Volume2MapEntry[v]};

Listing 1: BXtendDSL code at the declarative layer

The code at the declarative layer comprises the transformation rules for all required model elements. Each rule consists of src and trg patterns. The trg patterns contain modifiers, such as filter and creation, which result in the generation of hook methods. The implementation of the hook methods is described in Section 3.2. After declaring the src and trg patterns in each rule, the respective mappings are declared. Mappings may be bidirectional, depicted by the double arrow <-->, or specified for a certain transformation direction, for example, forward (-->) or backward (<--). A very simple bidirectional mapping is depicted in Line 8 of Listing 1: the attribute name of a Volume is assigned to the attribute key of a MapEntry and vice versa.

Note that BXtendDSL was intentionally left incomplete when designed to keep the language as simple and as small as possible. To this end, we did not incorporate an expression language into BXtendDSL. Instead, we decided to apply the generation gap pattern [9] and generate hook methods that are called from the generated code at the respective steps during the transformation. Bodies for hook methods are supplied at the imperative layer using the Xtend programming language.

Consequently, a mapping that has one element on each side of the arrow may be transformed directly into executable code. Hook methods are generated for mappings with more than one element on one side of the arrow symbol. The mapping depicted in line 20 of Listing 1 is used to map the attributes path and volume to the attribute value of the target pattern. Because the declarative language does not comprise mechanisms to describe how the two attributes are mapped to a single attribute on the target side, a hook method is generated (cf., Lising 2).

The transformation specification on the declarative layer also comprises mappings of (containment) references between the elements of the source and target models. Lines 27 and 28 depict the respective mapping in the forward and backward directions. In the forward direction (Line 27), the cross reference image, attribute replicas, cross reference dependsOn, and containment reference volumeMounts of the class Container are mapped to the respective MapEntry in the YAML model. Please note that BXtend rules are executed in

T. Buchmann

their textual order specified in the BXtendDSL declarative file. That 15 233 234 is, rules Volume2MapEntry, Image2MapEntry, and VolumeMount2Scalar 235 are executed before rule Container2MapEntry. Thus, we can be sure that all the elements required for this mapping actually exist and 236 237 can be retrieved. The syntax of the mapping specified in line 27 contains curly brackets. This indicates that for this feature, the cor-238 respondence/trace model is accessed to obtain the respective model 239 elements from the source and target models. The specification of 240 241 this mapping also results in the generation of a hook method, which 242 is used to describe all the algorithmic details to realize this mapping

on the imperative layer. 243 Rule Composition2Map (c.f., Line 30-35 in Listing 1) maps the root 244 elements of both models. These elements (transitively) contain all 245 other model elements via references nodes and entries. To realize 246 the transformation, this rule is executed after all other rules are 247 248 executed to ensure that the respective model elements actually exist when they are assigned to the containment references of the 249 250 source and target root elements. In the forward direction, Images, Containers, and Volumes are assigned to the respective entries of the 251 target Map. Again, please note that curly brackets are used to access 252 the correspondence model and retrieve the already existing target 253 254 elements for Images, Containers, and Volumes. A similar mapping is 255 required for the backward transformation (see Line 35 in Listing 1). 256

3.2 Imperative Layer

257

258

259

260

261

262

263

264

265

266

267

268

269

270

271

273

274

275

276

277

278

279

280

281

282

283

284

285

290

2

3

On the imperative layer, the bodies for hook methods must be supplied. This holds for the specification of modifiers (e.g., filter or creation), as well as for mappings where further information is required, which cannot be supplied using the declarative language.

Listing 2: Hook method for mapping attributes path and volume to Scalar.value

```
override protected valueFrom(String path, Volume volume)
                                                          {
  return new Type4value(volume.name +
                                           + path)
}
```

Listing 2 shows the imperative code that is required to realize the mapping vm.path vm.volume -> sc.value, as depicted in Line 20 of Listing 1. The value attribute of the scalar is a concatenation of the name of the Volume and the path, separated by ":".

Please note that this rule does not specify the backward direction; rather, it is addressed in the imperative code for mapping c.nodes <m.entries ... from the rule Composition2Map in Listing 1.

Listing 3 depicts the code required on the imperative layer to realize the rule Image2MapEntry, as specified in Lines 10-14 in Listing 1.

Listing 3: Imperative code for rule Image2MapEntry				
override	protected	filterMe(MapEntry me) {		

```
2
       me.key == "image"
   3
       }
   4
   5
       override protected onMeCreation(MapEntry me) {
   6
       me.key = "image"
   7
       }
   8
   9
       override protected valueFrom(String image) {
286 10
        new Type4value(MiniyamlFactory.eINSTANCE.createScalar() =>
287 11
          [value = image])
288 12
13
       }
289 14
       override protected imageFrom(Value value) {
```

The implementation of the modifiers filter and creation is shown in Lines 1-7 of Listing 3. The modifiers result in the generation of methods filterMe and onMeCreation, and the transformation developer only needs to supply a body to realize the desired behavior. In this case, an Image from the container model is transformed into a MapEntry of the YAML model. The corresponding MapEntry has a key attribute with the value "image". The filter is applied when transforming in backward direction and it is used to filter all MapEntry elements from the target model and only retrieve the ones whose key attribute contains the value "image".

Methods valueFrom and imageFrom are hook methods that are generated from the mapping depicted in Line 14 of Listing 1. Note that in this case, the mapping only contains a single element on each side of the arrow, but the respective attributes are of different types. Thus, hook methods are required to specify how these types are mapped onto each other. In the forward direction (method valueFrom), the "image" String is transformed into a Scalar, where the attribute value is assigned to the value attribute of the scalar. The value of this attribute is returned in the backward direction.

Listing 4: Imperative code for mapping specified in Line 27 of Listing 1

```
override protected valueFrom(Image image, int replicas,
  List<Container> dependsOn, List<Scalar> volSc,
  Value oldValue) {
 var entry = yamlFactory.createMap()
 if (replicas > 1) {
  val me = yamlFactory.createMapEntry() =>
  [key = "replicas"
    value = yamlFactory.createScalar() =>
      [value = "" + replicas]
  entry.entries += me
 if (image !== null)
  entry.entries += (elementsToCorr.get(image).getTarget()
    .get(0) as SingleElem).element as MapEntry
 if (!dependsOn.isEmpty) {
  val me = createMapEntry("depends_on")
  val list = me.value as miniyaml.List
  for (Container c : dependsOn)
   list.values += yamlFactory.createScalar() =>
     [s | s.value = c.name]
  entry.entries += me
 if (!volSc.empty) {
  val me = createMapEntry("volumes")
  val list = me.value as miniyaml.List
  for (Scalar s : volSc) {
   list.values += s
  3
  entry.entries += me
}
new Type4value(entry)
```

Listing 4 depicts the imperative code that is required to realize the mapping of image, replicas, dependsOn and volumeMounts attributes and references of a Container to respective MapEntrys in forward direction. The imperative code contains several conditional blocks that need to be processed if certain conditions hold, for example, if the value of the integer attribute replicas is > 1. In this case, a new MapEntry with appropriate key-value pairs is created and added to the parent Map. If additional MapEntrys are required for

347

348

291

292

293

294

300

302

1

2

3

4

6

9

10

11

12

13

14

15

16

17

18

20

21

22

23

24

25

26

28

29

30

31

32

dependencies and volumes, they are also created using this hook method. Respective entries are then also added to the map, which is then returned at the end of the hook method.

4 EVALUATION

349

350

351

352

353

354

355

356

357

358

359

360

361

362

363

364

365

366

367

368

369

370

371

372

373

374

375

376

377

378

379

380

381

382

383

The aim of the proposed transformation case is to answer research questions concerning conciseness (i.e., how much specification effort is required to solve this case with current bx tools), preservation of information that cannot be mapped on the other model, and scalability (i.e., how well the proposed solution scales with increasing model sizes).

To this end, the transformation is classified according to the evaluation criteria discussed in the following subsections.

4.1 Correctness

The correctness of the transformation may be verified using two different and supplied comparators. The *MiniYAMLComparator* ignores the order of elements in the respective models, whereas the *MiniYAMLExactComparator* also considers the ordering of elements.

MiniYAMLComparator. The BXtendDSL solution passes all supplied tests (forward, backward, incremental forward) for the benchmarx testsuite using the *MiniYAMLComparator*; for example, we achieved 100% correctness in this case.

MiniYAMLExactComparator. For the MiniYAMLExactComparator, the BXtendDSL solution passes eight out of nine batch forward tests, seven of eight batch backward tests, and four of five incremental forward tests, which leads to a correctness rate of 86.4%. The following test cases fail, due to incorrect ordering of elements in a multi-valued reference: completeModel in both BatchForward and BatchBackward, as well as updateReplicas in IncrementalForward

4.2 Conciseness

384 To measure the conciseness of the transformation specification, nodes in the respective AST/ASG of the languages used should be 385 counted. To this end, solution developers are required to provide 386 specific implementations of the AST-counter. In our case, an AST-387 counter for the BXtendDSL language and an AST-counter for the 388 Xtend programming language are required. However, an additional 389 problem remains. First, BXtend does not provide static libraries; 390 rather, framework code is generated specifically for each transfor-391 mation. That is, the project contains a significant portion of the 392 generated Xtend and Java code, which must be excluded when the 393 394 AST nodes are computed. Furthermore, large parts of the Xtend code that are used to implement hook methods on the imperative 395 layer are generated as well. Consequently, the transformation de-396 veloper is required to specify only the bodies of the respective 397 languages. However, an AST-counter works on a valid source code, 398 that is, an Xtend class that has no compile errors and counts all 399 nodes present in the class. This would lead to incorrect results be-400 cause large parts of the generated code would be considered. From 401 our understanding, however, conciseness should only take the parts 402 of the code into account that the transformation developer must 403 404 supply to make the transformation work. To this end, we decided 405 to provide conciseness information using the LOC metrics defined

407

408

409

410

411

412

413

414

415

416

417

418

419

420

421

422

423

424

425

426

427

428

429

430

431

432

433

434

435

436

437

438

439

440

441

442

443

444

445

446

447

448

449

450

451

452

453

454

455

456

457

458

459

460

461

462

463

464

in [1] and [2]. We further split up the numbers into code required on the declarative and the imperative layer respectively. Table 1 presents the results.

	BXtendDSL Declarative	BXtendDSL Imperative	
Lines of code	32	202	
Number of words	94	686	
Number of characters	862	5967	

 Table 1: Size of the transformation definitions of both solutions

The results clearly indicate that a significant portion of the transformation was specified on the imperative layer. This is due to the asymmetric nature of the transformation case, which cannot be handled adequately in the declarative layer of BXtendDSL. However, the resulting transformation specification is still concise if we compare it to similar transformation cases such as AST2Dag [10].

4.3 Least Change

Beyond correctness, the transformation should preserve additional information in the YAML file that cannot be expressed in the Containers model. When executing the transformation in the two modes (*MiniYAMLComparator*, which checks the general correctness, and *MiniYAMLExactComparator*, which also considers the order of elements in the YAML model), we observe that the transformation can preserve the additional information specified in the YAML file, but not in the exact order of elements. Test cases specified in class IncrementalForward were considered for this test. While the BXtendDSL solution achieves 100% accuracy for Mode 2, it passes four out of five tests for Mode 1, resulting in an accuracy of 80% when the exact order of the elements matters.

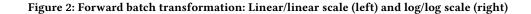
4.4 Scalability

To measure how well the transformation scales to models with increasing numbers of containers, volumes, and images, different scalability tests have been executed in the forward and backward directions, as well as both in batch and incremental situations. We attempted to compare the results of BXtendDSL to the provided reference implementation, but unfortunately, the backward measurements failed with errors on our computers. To this end, only the plots for batch forward and incremental forward transformations contain data for the reference implementation as well. All scalability tests were performed on the same computer in isolation to avoid side effects. A desktop PC with an AMD Ryzen 7 3700x CPU was used, running at a standard clock of 3.60 GHz, with 32 GB of DDR4 RAM and Microsoft Windows 11 64-bit as the operating system. We used Java 13.0.2, Eclipse 4.27.0, and EMF version 2.33.0, to compile and execute Java code for the scalability test suite. Each test was repeated five times, and the median measured time was computed.

For each test, we used the provided class for scalability measurements, which created models of increasing sizes up to 1000 elements. BXtendDSL proves to scale very well with increasing model sizes, as depicted by the plots for batch forward (c.f., Figure 2), incremental forward (c.f., Figure 3), batch backward (c.f., Figure

A BXtendDSL Solution to the TTC2023 Asymmetric and Directed Bidirectional Transformation for Container Orchestrations Case





BXtendDSL

Incremental Forward: Reference Implementation and BXtendDSL

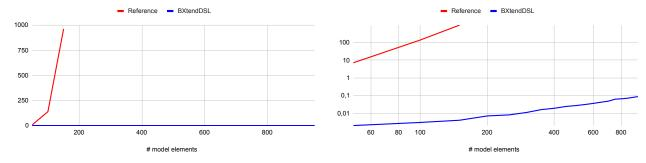


Figure 3: Forward incremental transformation: Linear/linear scale (left) and log/log (right)

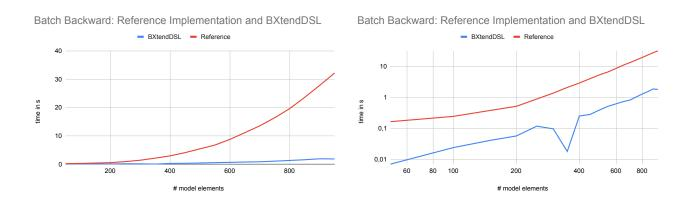


Figure 4: Backward batch transformation: Linear/linear scale (left) and log/log (right)

4), and incremental backward (c.f., Figure 5). Please note that two plots are given per figure: one with linear scaling of the x and y axes and the other with logarithmic scaling. The linear plot is meant to provide a realistic impression for the actual complexity curve of the BXtendDSL solution compared to the reference implementation. The logarithmic plots help zoom into finer details for smaller models (practically invisible in the linear plot), and zoom out for larger models so even large differences in runtime can still be presented qualitatively.

Incremental Forward: Reference Implementation and

581

582

583

584

585

586

587

588

589

590

591

592

593

594

595

596

597

598

599

600

601

602

603

604

605

606

607

608

609

610

611

612

613

614

615

616

617

618

619

620

621

622

623

624

625

626

627

628

629

630

631

632

633

634

635

636

637

638

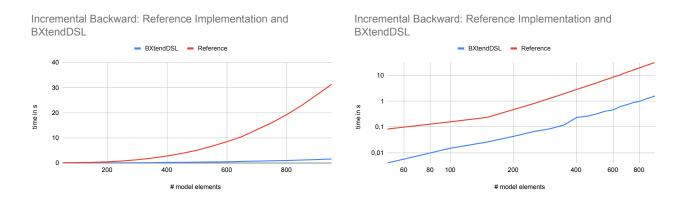


Figure 5: Backward incremental transformation: Linear/linear scale (left) and log/log (right)

5 CONCLUSION

The BXtendDSL solution provided for the asymmetric and directed bidirectional transformation for the container orchestration case has proven to be concise, sufficiently correct, and scalable. Because BXtendDSL allows us to specify details of the transformation on both declarative and imperative levels, the transformation developer may choose (almost) freely which programming paradigm is best suited for the transformation problem at hand. A combination of both results in high expressive power while simultaneously maintaining low specification effort at the same time. The transformation case revealed small bugs in the code generation engine, which was used to generate executable code from declarative specifications. Thus, minor tweaks of the generated code are required. These issues have already been addressed, and will be incorporated into BXtendDSL in the upcoming release.

REFERENCES

- Anthony Anjorin, Thomas Buchmann, and Bernhard Westfechtel. 2017. The Families to Persons Case. In Proceedings of the 10th Transformation Tool Contest, Vol. 2026. CEUR-WS.org, Marburg, Germany, 27–34. http://ceur-ws.org/Vol-2026/paper2.pdf
- [2] Anthony Anjorin, Thomas Buchmann, Bernhard Westfechtel, Zinovy Diskin, Hsiang-Shang Ko, Romina Eramo, Georg Hinkel, Leila Samimi-Dehkordi, and Albert Zündorf. 2020. Benchmarking bidirectional transformations: theory, implementation, application, and assessment. Software and Systems Modeling 19, 3 (May 2020), 647–691. https://doi.org/10.1007/s10270-019-00752-x
- [3] Matthias Bank, Thomas Buchmann, and Bernhard Westfechtel. 2021. Combining a Declarative Language and an Imperative Language for Bidirectional Incremental Model Transformations. In Proceedings of the 9th International Conference on Model-Driven Engineering and Software Development, MODEL-SWARD 2021, Online Streaming, February 8-10, 2021, Slimane Hammoudi, Luís Ferreira Pires, Edwin Seidewitz, and Richard Soley (Eds.). SCITEPRESS, 15–27. https://doi.org/10.5220/0010188200150027
- [4] Thomas Buchmann. 2018. BXtend A Framework for (Bidirectional) Incremental Model Transformations. In Proceedings of the 6th International Conference on Model-Driven Engineering and Software Development, MODELSWARD 2018, Funchal, Madeira - Portugal, January 22-24, 2018. 336–345. https://doi.org/10. 5220/0006563503360345
- [5] Thomas Buchmann, Matthias Bank, and Bernhard Westfechtel. 2022. BXtendDSL: A layered framework for bidirectional model transformations combining a declarative and an imperative language. J. Syst. Softw. 189 (2022), 111288. https://doi.org/10.1016/j.jss.2022.111288
- [6] Thomas Buchmann, Matthias Bank, and Bernhard Westfechtel. 2023. BXtendDSL at Work: Combining Declarative and Imperative Programming of Bidirectional Model Transformations. SN Comput. Sci. 4, 1 (2023), 50. https://doi.org/10.1007/ s42979-022-01448-8
- [7] Alessandro Colantoni, Luca Berardinelli, and Manuel Wimmer. 2020. DevOpsML: towards modeling DevOps processes and platforms. In Proceedings of the 23rd

ACM/IEEE International Conference on Model Driven Engineering Languages and Systems: Companion Proceedings. ACM, Virtual Event Canada. https://doi.org/ 10.1145/3417990.3420203

- [8] Nicolas Ferry, Franck Chauvel, Hui Song, Alessandro Rossini, Maksym Lushpenko, and Arnor Solberg. 2018. CloudMF: Model-Driven Management of Multi-Cloud Applications. ACM Transactions on Internet Technology 18, 2 (May 2018). https://doi.org/10.1145/3125621
- [9] Martin Fowler. 2011. Domain-Specific Languages. Addison-Wesley. http://vig. pearsoned.com/store/product/1,1207,store-12521_isbn-0321712943,00.html
- [10] Oliver Hacker and Thomas Buchmann. 2023. NICE: A Flexible Expression Language. In Proceedings of the 11th International Conference on Model-Based Software and Systems Engineering, MODELSWARD 2023, Lisbon, Portugal, February 19-21, 2023, Francisco José Domínguez Mayo, Luís Ferreira Pires, and Edwin Seidewitz (Eds.). SCITEPRESS, 63–74. https://doi.org/10.5220/0011712700003402
- [11] Leonardo Leite, Carla Rocha, Fabio Kon, Dejan Milojicic, and Paulo Meirelles. 2020. A Survey of DevOps Concepts and Challenges. *Comput. Surveys* 52, 6 (Nov. 2020). https://doi.org/10.1145/3359981
- [12] Bruno Piedade, João Pedro Dias, and Filipe F. Correia. 2022. Visual notations in container orchestrations: an empirical study with Docker Compose. Software and Systems Modeling 21, 5 (Oct. 2022), 1983–2005. https://doi.org/10.1007/s10270-022-01027-8
- [13] Jonas Sorgalla, Philip Wizenty, Florian Rademacher, Sabine Sachweh, and Albert Zündorf. 2021. Applying Model-Driven Engineering to Stimulate the Adoption of DevOps Processes in Small and Medium-Sized Development Organizations. SN Computer Science 2, 6 (Sept. 2021). https://doi.org/10.1007/s42979-021-00825-z
- [14] Dave Steinberg, Frank Budinsky, Marcelo Paternostro, and Ed Merks. 2009. EMF Eclipse Modeling Framework (2nd ed.). Addison-Wesley, Boston, MA.

690

691

692

693

694

695